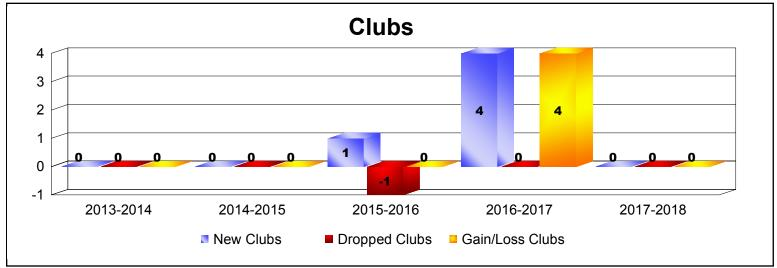
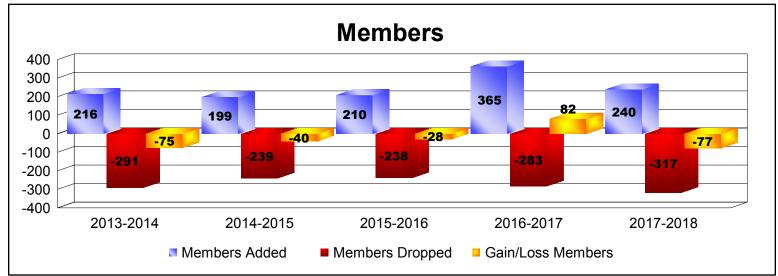
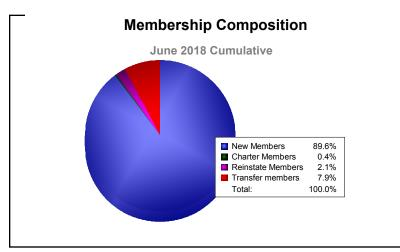
District 32 S

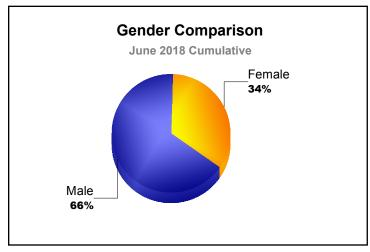
As of June 2018 Cumulative

Year	New Clubs	Dropped Clubs	Gain/ Loss Clubs	New Members	Charter Members	Reinstate Members	Transfer Members	Total Member Added	Total Members Dropped	Gain/ Loss Members
2013-2014	0	0	0	187	5	9	15	216	-291	-75
2014-2015	0	0	0	187	1	9	2	199	-239	-40
2015-2016	1	-1	0	172	22	2	14	210	-238	-28
2016-2017	4	0	4	239	107	7	12	365	-283	82
2017-2018	0	0	0	215	1	5	19	240	-317	-77
Average	1	0	1	200	27	6	12	246	-274	-28









MBR0065 Page 1 of 1 8/27/2018 9:26:08AM